





With a choice of exterior and interior styling, there's a new Ford Focus that's right for you.



Zetec Edition

Focus's stylish entry model has a richer level of standard features than ever before, including impressive integrated technologies.

Key features

- 16" 5x2-spoke alloy wheels with Sparkle Silver finish
- Standard headlights LED low beams with halogen high beams and LED daytime running lights
- Quickclear heated windscreen
- Front and rear parking sensors
- Ford Sync 3 Navigation with 8" TFT touchscreen & AppLink Apple CarPlay/Android Auto, hands-free calling, GPS, Bluetooth® and audible text messaging, 2 USB, Privacy Mode, remote audio controls and 6 speakers
- Electronic parking brake with auto hold
- FordPass Connect on-board modem* with eCall**
- Passenger airbag⁰ deactivation indicator
- Pre-collision Assist with Autonomous Emergency Braking



Titanium Edition

Focus Titanium Edition delivers elevated levels of sophistication and comfort, from superior quality materials to additional technologies.

Key features

- 16" 15-spoke alloy wheels with Sparkle Silver finish
- Automatic on/off headlights with follow-me home lighting
- Power folding door mirrors
- Rain-sensing wipers
- Auto-dimming rear-view mirror
- Dual-zone Electronic Automatic Temperature Control (DEATC)
- Heated front seats
- Ford KeyFree System with Keyless Entry and Keyless Start (with sleep-mode key fob)



Titanium X Edition

With all the qualities of Titanium Edition, plus enhanced comfort and styling features, Titanium X Edition makes a striking visual impression.

Key features

- lacktriangleright 10 17" 10x2-spoke alloy wheels with Luster Nickel finish
- Full fixed LED headlights
- LED rear lights
- Heated sports style seats with Sensico® trimmed bolster and Metal Grey contrast stitching
- Heated Sensico® steering wheel
- 6-way power-adjustable driver's seat
- 12.3" full digital instrument cluster
- Rear privacy glass
- Soft centre console knee pads



Active Edition

With its sporty, rugged lines, the adventurous Active Edition seamlessly blends form with function. Features additional to Zetec Edition include:

Key features

- 17" 5-spoke alloy wheels with Foundry Black finish
- Unique Active style front and rear bumpers
- Raised ride height (30mm higher than standard)
- Black painted roof and mirror caps
- Sports style seats with Nordic Blue contrast stitch
- Twin exhaust tailpipes
- Rear privacy glass
- Rain sensing wipers
- Auto-dimming rear view mirror

°Note: A rear-facing child seat should never be placed in the front passenger seat when the Ford vehicle is equipped with an operational front passenger's airbag. The safest place for children is properly restrained on the rear seat.

^{*}The on-board modem will be connected at the time of vehicle delivery. You may choose to opt in/opt out of certain data sharing.

^{**}Ford eCall is an innovative feature that helps vehicle occupants initiate a call to the local Communications Centre, following a vehicle crash event involving an airbag deployment or fuel pump shut off. The feature operates in more than 40 European countries and regions.

SERIES OVERVIEW



Active X Edition

Combining the practicality of an SUV with the agility of a hatchback, the sporty Focus Active X Edition lets you take on challenges that others can't.

Key features

- 18" 5x2-spoke alloy wheels with Absolute Black painted/machined finish
- Full fixed LED headlights
- Panorama roof (excludes roof rails on 5 Door)
- Heated sports-style seats with Sensico® trimmed bolsters, and Nordic Blue contrast stitching
- Heated Sensico® steering wheel
- 12.3" full digital instrument cluster
- Dual-zone Electronic Air Temperature Control (DEATC)
- 6-way power adjust driver's seat



ST-Line Edition

The striking ST-Line Edition has a distinctly sporty character, thanks to its unique exterior styling and interior detailing. Features additional to Zetec Edition include:

Key features

- 17" 5x2-spoke alloy wheels with Rock Metallic finish
- Polished twin tailpipe
- Large body coloured rear spoiler
- Sports tuned suspension
- Sports style seats with Eton in Ebony cloth and red contrast stitch
- Flat-bottomed steering wheel with red stitching
- ST-Line unique gearshift knob, with aluminium-finish (manual only)
- Dark headliner
- Rear privacy glass



ST-Line X Edition

With an enhanced sporty look and sophisticated technology upgrades, ST-Line X Edition delivers a memorable driving experience.

Key features

- 18" 5x2-spoke alloy wheels with Gloss Black machined finish
- Full fixed LED headlights
- Heated sports style seats with Sensico® side bolsters and red contrast stitch
- Heated Sensico® steering wheel
- Red stitching on gearshift gaiter, steering wheel, floor mats and soft centre console knee pads
- Red brake calipers
- 12.3" full digital instrument cluster
- 6-way power adjust driver's seat



ST

Designed with keen drivers in mind, Focus ST adds even more sporting luxury with unique partial leather seat trim.

Key features

- 19" 5x2-spoke alloy wheels with Magnetite finish
- Large rear spoiler
- Unique ST sport suspension
- Adaptive LED headlights
- Recaro partial leather seats with Metal Grey piping and contrast stitching
- 6-way power-adjustable front seats
- 12.3" full digital instrument cluster
- Head-up display
- B&O Premium Sound System with Beosonic™ functionality

Zetec Edition

Key exterior features

- 16" 5x2-spoke alloy wheels with Sparkle Silver finish
- Front and rear parking distance sensors
- Bright lower door frame mouldings
- Bright roof rails (estate models only)
- Front fog lights with cornering function
- Electrically-operated and heated door mirrors with body colour housings and integrated side indicators
- Automatic headlights with black bezel
- Ford EasyFuel capless refuelling system
- Selectable Drive Modes

Key interior features

- Ford SYNC 3 Navigation with 8" TFT touchscreen & AppLink, Apple CarPlay/Android Auto
- 4.2" colour TFT analogue cluster
- 3-spoke Sensico® soft touch steering wheel with integrated audio controls
- Cruise control with speed limiter
- Pre-collision assist with Autonomous Emergency Braking (AEB)
- Lane Keeping System
- Quickclear heated windscreen

Engines

Petrol

1.0L Ford EcoBoost 125 PS 1.0L Ford EcoBoost Hybrid (mHEV) 125 PS

Diesel

1.5L Ford EcoBlue 120 PS















Titanium Edition

Key exterior features in addition to Zetec Edition

- 16" 15-spoke alloy wheels with Sparkle Silver finish
- Upper grille with chrome surround and horizontal bars
- Power folding door mirrors
- Rain sensing wipers
- Automatic on/off headlights with follow-me home lighting
- Ford KeyFree System with Keyless Entry and Keyless Start (with sleep-mode key fob)

Key interior features in addition to Zetec Edition

- Dual-zone Electronic Automatic Temperature Control (DEATC)
- Heated front seats
- Front passenger seat manual height and lumbar adjust (non-Hybrid only)
- Auto-dimming rear view mirror
- Ambient LED lighting (Ice Blue)
- Front floor mats

Engines

Petrol

1.0L Ford EcoBoost 125 PS 1.0L Ford EcoBoost Hybrid (mHEV) 125 PS, 155 PS

Diesel

1.5L Ford EcoBlue 120 PS 2.0L Ford EcoBlue 150 PS











Titanium X Edition

Key exterior features in addition to Titanium Edition

- 17" 10x2-spoke alloy wheels with Luster Nickel finish
- Full fixed LED headlights
- Door mirror puddle lamps
- LED rear lights
- Rear privacy glass

Key interior features in addition to Titanium Edition

- Premium seats with partial Sensico® trimmed bolster and Metal Grey contrast stitching
- 12.3" full digital instrument cluster
- 6-way power-adjustable driver's seat
- Soft centre console knee pads
- Powered childproof rear door locks with remote control

Engines

Petrol

- 1.0L Ford EcoBoost 125 PS
- 1.0L Ford EcoBoost Hybrid (mHEV) 125 PS, 155 PS

Diesel

- 1.5L Ford EcoBlue 120 PS
- 2.0L Ford EcoBlue 150 PS











Active Edition

Key exterior features in addition to Zetec Edition

- 17" 5-spoke alloy wheels with Foundry Black finish
- Active front and rear bumpers with unique upper and lower grill
- Black finish on upper and lower door line
- Black roof rails
- Raised ride height (30 mm higher than standard)
- Active side badge
- Rain sensing wipers
- Automatic on/off headlights with follow-me home lighting
- Power folding door mirrors
- Twin exhaust tailpipes
- Black painted roof and mirror caps
- Rear privacy glass

Key interior features in addition to Zetec Edition

- Sports-style seats with Ebony fabric trim and Nordic Blue contrast stitching
- Auto-dimming rear view mirror
- Selectable Drive Modes with Slippery and Trail modes
- Ford KeyFree System with Keyless Entry & Keyless Start (with sleep-mode key fob)

Engines

Petrol

1.0L Ford EcoBoost 125 PS 1.0L Ford EcoBoost Hybrid (mHEV) 125 PS, 155 PS

Diesel

1.5L Ford EcoBlue 120 PS











Active X Edition

Key exterior features in addition to Active Edition

- 18" 5x2-spoke alloy wheels with Absolute Black painted/machined finish
- Full fixed LED headlights
- LED rear lights
- Door mirror puddle lamps
- Panorama roof (excludes roof rails on 5-Door)

Key interior features in addition to Active Edition

- Premium seats with partial Sensico® trimmed bolster and Nordic Blue piping & contrast stitching
- 12.3" full digital instrument cluster
- Dual-zone Electronic Automatic Temperature Control (DEATC)
- 6-way power-adjustable driver's seat
- Heated front seats and Sensico® steering wheel
- Soft centre console knee pad with blue stitching
- Powered childproof rear door locks with remote control
- Front and rear velours floor mats with Nordic Blue stitching

Engines

Petrol

1.0L Ford EcoBoost 125 PS 1.0L Ford EcoBoost Hybrid (mHEV) 125 PS, 155 PS


Diesel

1.5L Ford EcoBlue 120 PS 2.0L Ford EcoBlue 150 PS











ST-Line Edition

Key exterior features in addition to Zetec Edition

- 17" 5x2-spoke alloy wheels with Rock Metallic finish
- LED front fog lamps with cornering function
- Unique ST-Line upper & lower grille with full bodystyling kit
- Large body coloured rear spoiler
- Black finish on upper and lower door line
- Sports tuned suspension
- ST-Line wing badge
- Rain sensing wipers
- Automatic on/off headlights with follow-me home lighting
- Power folding door mirrors
- Polished twin tailpipe
- Rear privacy glass

Key interior features in addition to Zetec Edition

- Sports-style seats with Ebony fabric trim and red contrast stitching
- Auto-dimming rear view mirror
- Dark headliner
- Aluminium gear knob (manual transmission only)
- ST-Line flat bottomed steering wheel with red stitching
- Ford KeyFree System with Keyless Entry and Keyless Start (with sleep-mode key fob)

Engines

Petrol

1.0L Ford EcoBoost 125 PS 1.0L Ford EcoBoost Hybrid (mHEV) 125 PS, 155 PS

Diesel

1.5L Ford EcoBlue 120 PS 2.0L Ford EcoBlue 150 PS











ST-Line X Edition

Key exterior features in addition to ST-Line Edition

- 18" 5x2-spoke alloy wheels with Gloss Black machined finish
- Full fixed LED headlights
- LED rear lights
- Door mirror puddle lamps
- Red brake calipers

Key interior features in addition to ST-Line Edition

- Premium seats with partial Sensico® trimmed bolster and red contrast stitch
- 12.3" full digital instrument cluster
- 6-way power-adjustable driver's seat
- Heated front seats and steering wheel
- Dual-zone Electronic Air Temperature Control (DEATC)
- Red stitching on gearshift gaiter, steering wheel and centre console soft knee pads
- Front and rear floor mats with double-stitching in red
- Powered childproof rear door locks with remote control

Engines

Petrol

1.0L Ford EcoBoost 125 PS 1.0L Ford EcoBoost Hybrid (mHEV) 125 PS, 155 PS

Diesel

1.5L Ford EcoBlue 120 PS 2.0L Ford EcoBlue 150 PS











ST

Key exterior features in addition to ST-Line X Edition

- 19" 5x2-spoke alloy wheels with Magnetite finish
- Adaptive LED headlights
- Powered hands-free tailgate (estate only)
- Unique ST front and rear bumpers
- Unique ST upper and lower grille with full bodystyling kit
- Large rear spoiler, front and rear ST badge
- e-LSD (Electronic Limited Slip Differential) (Petrol only)
- Unique ST sports suspension

Key interior features in addition to ST-Line X Edition

- Recaro seats with Windsor partial leather in Ebony with Metal Grey piping and contrast stitching
- Head-up display
- Rear view camera
- Adaptive Cruise Control
- B&O Premium Audio System
- Front polished stainless steel scuff plates with ST logo
- Front and rear floor mats with Metal Grey stitching and ST logo
- Heated, unique ST steering wheel

Engines

Petrol

2.3L Ford EcoBoost 280 PS

Diesel

2.0L Ford EcoBlue 190 PS















4 SPECIFICATIONS

The fuel consumption and CO_2 emission figures shown in the table are derived from the Worldwide Harmonised Light Vehicle Test Procedure (WLTP). These figures may not reflect real life driving results, which will depend upon a number of factors including the accessories fitted, variations in weather, driving styles and vehicle load. The figures shown are for comparability purposes; only compare fuel consumption and CO_2 figures with other vehicles tested to the same technical procedures.

_ ts _

_ ts _

Available on 5-door Emssion standard Euro 6d TEMP Euro 6d TEMP Petrol Petrol Petrol Diesel Navarrum Prover PS (W) 125 (92) 125 (92) 125 (92) 155 (115) 120 (88) 100 (240) 300 (1.0 Ford EcoBoos 125 PS	1.0 Ford EcoBoos 125 PS	1.0 Ford EcoBoos Hybrid (mHEV) 125 PS	1.0 Ford EcoBoos Hybrid (mHEV) 155 PS	1.5 Ford EcoBlue 120 PS
Fuel type Maximum Power PS (kW) 125 (92) 125 (92) 125 (92) 125 (92) 125 (92) 155 (115) 120 (88) 170 (170 (210) 190 (240) 300 CO_2 Emissions** (WLTP figures with no options) Lowest Performing CO_2 g/km Highest Performing CO_2 g/km 126 147 155 126 118 111 116 118 111 117 116 118 111 118 111 118 119 119 125 (92) 155 (115) 120 (88) 110 110 (240) 300 110 110 (240) 300 110 (240) 110 (Zetec Edition	All series excl. ST	All series excl. ST		All series excl. ST
Maximum Power PS (kW) 125 (92) 125 (92) 125 (92) 155 (15) 120 (88) CO₂ Emissions™ (WLTP figures with no options) 170 170 170 (210) 190 (240) 300 CO₂ Emissions™ (WLTP figures with no options) Lowest Performing CO₂ g/km 124 137 116 118 111 Highest Performing CO₂ g/km 126 147 125 126 118 Transmission 6-speed manual 8-speed automatic 6-speed manual 6-speed manual <td>Emission standard</td> <td>Euro 6d TEMP</td>	Emission standard	Euro 6d TEMP	Euro 6d TEMP	Euro 6d TEMP	Euro 6d TEMP	Euro 6d TEMP
Torque Nm (with overboost) CO₂ Emissions (WLTP figures with no options) Lowest Performing CO₂ g/m Highest Performing CO₂ g/m Highest Performing CO₂ g/m Transmission Drive 4x2 4x2 4x2 4x2 Combined Fuel Consumption (L/100k) Combined Highest Performing MPG (L/100k) Combined File Sil4 (5.5) Highest Performing MPG (L/100k) Combined Max. speed (mph) 124 125 126 118 6-speed manual	Fuel type	Petrol	Petrol	Petrol	Petrol	Diesel
CO ₂ Emissions ²⁰ (WLTP figures with no options) Lowest Performing CO ₃ g/km Highest Performing CO ₃ g/km Highest Performing CO ₃ g/km Transmission Drive 4x2 4x2 4x2 4x2 4x2 4x2 4x2 Combined Fuel Consumption ²⁰ (WLTP figures with no options) Lowest Performing MPG (L/100k) Combined Highest Performing MPG (L/100k) Combined 514 (5.5) 479 (6.0) 52.3 (5.5) 50.4 (5.6) 62.8 (4.5) 673 (4.2) Performance ² Max. speed (mph) 124 121 (119**) 124 (121**) 131 (129**) 122 (119**) 0-60 mph (secs) 10.0 11.1 (11.7**) 10.0 (10.3**) 9.2 (9.5**) 10.0 (10.8**) Weights and loads Kerbweight (kg)* 1280 1371 1344 1344 1363 Nose Weight (kg) 90 90 90 90 90 90 90 90 90 90 90 90 90	Maximum Power PS (kW)	125 (92)	125 (92)	125 (92)	155 (115)	120 (88)
Lowest Performing CO, g/km 124 137 116 118 111 Highest Performing CO, g/km 126 147 125 126 118 118 111 Prive Prive Mx2 4x2 4x2 4x2 4x2 4x2 4x2 4x2 4x2 4x2 4	Torque Nm (with overboost)	170	170	170 (210)	190 (240)	300
Highest Performing CO₂ g/km	CO ₂ Emissions ⁹⁹ (WLTP figures with no options)					
Transmission Drive 4x2	Lowest Performing CO ₂ g/km	124	137	116	118	111
Drive Combined Fuel Consumption™ (WLTP figures with no options) 4x2 2x2 4x2	Highest Performing CO ₂ g/km	126	147	125	126	118
Combined Fuel Consumption™ (WLTP figures with no options) Lowest Performing MPG (L/100k) Combined 50.4 (5.6) 44.1 (6.5) 52.3 (5.5) 50.4 (5.6) 62.8 (4.5) Highest Performing MPG (L/100k) Combined 51.4 (5.5) 47.9 (6.0) 56.5 (5.1) 54.3 (5.2) 67.3 (4.2) Performance™ Max. speed (mph) 124 121 (119**) 124 (122**) 131 (129**) 122 (119**) 0-60 mph (secs) 10.0 11.1 (11.7**) 10.0 (10.3**) 9.2 (9.5**) 10.0 (10.8**) Weights and loads Kerbweight (kg)* 1280 1371 1344 1344 1363 Nose Weight (kg) 90 90 90 90 90 90 90 90 90 1890 1895 1895 1890 1890 1895 1895 1890 1895 1895 1890 1890 1895 1400 1400 1400 1400 1400 1400 1400 1400 1400 1400 1400 1400 1800 1800 1800 1800 1400 1400 1400 1400 1400	Transmission	6-speed manual	8-speed automatic	6-speed manual	6-speed manual	6-speed manual
Lowest Performing MPG (L/100k) Combined 50.4 (5.6) 44.1 (6.5) 52.3 (5.5) 50.4 (5.6) 62.8 (4.5) Highest Performing MPG (L/100k) Combined 51.4 (5.5) 47.9 (6.0) 56.5 (5.1) 54.3 (5.2) 67.3 (4.2) Performance® Max. speed (mph) 124 121 (119**) 124 (122**) 131 (129**) 122 (119**) 0-60 mph (secs) 10.0 11.1 (11.7**) 10.0 (10.3**) 9.2 (9.5**) 10.0 (10.8**) Weights and loads Kerbweight (kg)** 1280 1371 1344 1344 1363 Nose Weight (kg)** 90 90 90 90 90 90 90 Gross Vehicle Mass (kg) 1855 1905 1890 1890 1895 Gross Train Mass (kg) 2955 3205 2990 2990 3295 Max. Towable Mass (kg) (braked) 1100 1300 1100 1100 1400	Drive	4x2	4x2	4x2	4x2	4x2
Highest Performing MPG (L/100k) Combined Performance* Max. speed (mph) 0-60 mph (secs) Weights and loads Kerbweight (kg)* Nose Weight (kg) Gross Vehicle Mass (kg) Gross Train Mass (kg) Max. Towable Mass (kg) (braked) 1100 124 121 (119**) 124 (122**) 124 (122**) 131 (129**) 122 (119**) 122 (119**) 122 (119**) 10.0 (10.3**) 9.2 (9.5**) 10.0 (10.8**)	Combined Fuel Consumption® (WLTP figures with no options)					
Performance® Max. speed (mph) 124 121 (119**) 124 (122**) 131 (129**) 122 (119**) 0-60 mph (secs) 10.0 11.1 (11.7**) 10.0 (10.3**) 9.2 (9.5**) 10.0 (10.8**) Weights and loads Kerbweight (kg)* 1280 1371 1344 1344 1363 Nose Weight (kg) 90 90 90 90 90 Gross Vehicle Mass (kg) 1855 1905 1890 1890 1895 Gross Train Mass (kg) 2955 3205 2990 2990 3295 Max. Towable Mass (kg) (braked) 1100 1300 1100 1100 1400	Lowest Performing MPG (L/100k) Combined	50.4 (5.6)	44.1 (6.5)	52.3 (5.5)	50.4 (5.6)	62.8 (4.5)
Max. speed (mph) 0-60 mph (secs) 10.0 11.1 (11.7**) 10.0 (10.3**) 124 (122**) 131 (129**) 122 (119**) 10.0 (10.8**) Weights and loads Kerbweight (kg)* 1280 1371 1344 1344 1363 Nose Weight (kg) 90 90 90 90 90 90 90 90 1895 Gross Vehicle Mass (kg) 1855 1905 1890 1890 1890 1895 Gross Train Mass (kg) 2955 3205 2990 2990 3295 Max. Towable Mass (kg) (braked) 1100 1300 1100 1100 1100	Highest Performing MPG (L/100k) Combined	51.4 (5.5)	47.9 (6.0)	56.5 (5.1)	54.3 (5.2)	67.3 (4.2)
0-60 mph (secs) 10.0 11.1 (11.7**) 10.0 (10.3**) 9.2 (9.5**) 10.0 (10.8**) Weights and loads Kerbweight (kg)* 1280 1371 1344 1344 1344 1363 Nose Weight (kg) 90 90 90 90 90 Gross Vehicle Mass (kg) 1855 1905 1890 1890 1895 Gross Train Mass (kg) 2955 3205 2990 2990 3295 Max. Towable Mass (kg) (braked) 1100 1300 1100 1100 1400	Performance®					
Weights and loads Kerbweight (kg)* 1280 1371 1344 1344 1363 Nose Weight (kg) 90 90 90 90 90 Gross Vehicle Mass (kg) 1855 1905 1890 1890 1895 Gross Train Mass (kg) 2955 3205 2990 2990 3295 Max. Towable Mass (kg) (braked) 1100 1300 1100 1100 1400	Max. speed (mph)	124	121 (119##)	124 (122##)	131 (129##)	122 (119##)
Kerbweight (kg)# 1280 1371 1344 1344 1363 Nose Weight (kg) 90 90 90 90 90 Gross Vehicle Mass (kg) 1855 1905 1890 1890 1895 Gross Train Mass (kg) 2955 3205 2990 2990 3295 Max. Towable Mass (kg) (braked) 1100 1300 1100 1100 1400	0-60 mph (secs)	10.0	11.1 (11.7##)	10.0 (10.3##)	9.2 (9.5##)	10.0 (10.8##)
Nose Weight (kg) 90 90 90 90 90 Gross Vehicle Mass (kg) 1855 1905 1890 1890 1895 Gross Train Mass (kg) 2955 3205 2990 2990 3295 Max. Towable Mass (kg) (braked) 1100 1300 1100 1100 1400	Weights and loads					
Gross Vehicle Mass (kg) 1855 1905 1890 1890 Gross Train Mass (kg) 2955 3205 2990 2990 3295 Max. Towable Mass (kg) (braked) 1100 1300 1100 1100 1400	Kerbweight (kg)#	1280	1371	1344	1344	1363
Gross Train Mass (kg) 2955 3205 2990 2990 3295 Max. Towable Mass (kg) (braked) 1100 1300 1100 1100 1400	Nose Weight (kg)	90	90	90	90	90
Max. Towable Mass (kg) (braked) 1100 1300 1100 1100 1400	Gross Vehicle Mass (kg)	1855	1905	1890	1890	1895
	Gross Train Mass (kg)	2955	3205	2990	2990	3295
Max. Towable Mass (kg) (unbraked) 640 685 670 670 680	Max. Towable Mass (kg) (braked)	1100	1300	1100	1100	1400
	Max. Towable Mass (kg) (unbraked)	640	685	670	670	680

Fuel and performance 5-door

You can also use Ford's online configurator to build and customise a new Ford vehicle: www.ford.co.uk/configurator. The configurator provides information about your configured vehicle's fuel consumption and CO_2 emissions (these are also WLTP test figures).

1.5 Ford EcoBlue 120 PS	2.0 Ford EcoBlue 150 PS	2.0 Ford EcoBlue 150 PS	2.3 Ford EcoBoost 280 PS	2.3 Ford EcoBoost 280 PS	2.0 Ford EcoBlue 190 PS
All series excl. ST	All series excl. Zetec Edition, Active Edition & ST	All series excl. Zetec Edition, Active Edition & ST	ST	ST	ST
Euro 6d TEMP	Euro 6d TEMP	Euro 6d TEMP	Euro 6d TEMP	Euro 6d TEMP	Euro 6d TEMP
Diesel	Diesel	Diesel	Petrol	Petrol	Diesel
120 (88)	150 (110)	150 (110)	280 (205)	280 (205)	190 (140)
300	370	370	420	415	400
121	122	126	185	184	139
129	128	133	186	184	139
8-speed automatic	6-speed manual	8-speed automatic	6-speed manual	7-speed automatic	6-speed manual
4x2	4x2	4x2	4x2	4x2	4x2
56.5 (4.9)	57.6 (4.9)	55.4 (5.1)	34.9 (8.1)	34.9 (8.1)	53.3 (5.3)
61.4 (4.6)	61.4 (4.6)	58.9 (4.8)	34.9 (8.1)	34.9 (8.1)	53.3 (5.3)
120 (117##)	130 (128##)	129 (127##)	155	155	137
10.2 (10.7##)	8.5 (9.1##)	9.3 (9.3##)	5.7	6.0	7.6
1394	1493	1518	1508	1534	1548
80	90	90	90	90	90
1910	2020	2045	2000	2040	2040
3310	3820	3645	3600	3640	3840
1400	1800	1600	1600	1600	1800
695	745	750	750	750	750

°Ford test figures. °°The declared Fuel/Energy Consumptions, CO₂-Emissions and Electric range are determined according to the technical requirements and specifications of the European Regulations (EC) 715/2007 and (EU) 2017/1151 as last amended. Light Duty Vehicles type-approved using the World Harmonised Light Vehicle Test Procedure (WLTP) have Fuel/Energy Consumptions and CO₂-Emission information for both New European Drive Cycle (NEDC) and WLTP. WLTP is a new, more realistic test procedure for measuring fuel consumption and CO₂ emissions and fully replaced the NEDC by end of 2020. The applied standard test procedures enable comparison between different vehicle types and different manufacturers. In addition to the fuel efficiency of a car, driving behaviour as well as other non-technical factors play a role in determining a car's fuel/energy consumption, CO₂ emissions and electric range. CO₂ is the main greenhouse gas responsible for global warming. A guide on fuel economy and CO₂ emissions which contain data for all new passenger car models is available at any point of sale free of charge or can be downloaded under http://carfueldata.dft.gov.uk. ##Active Edition/ Active X Edition

*Represents the lightest kerbweight assuming driver at 75kg, full fluid levels and 90% fuel levels, subject to manufacturing tolerances and options, etc., fitted. **Towing limits** quoted represent the maximum towing ability of the vehicle at its Gross Vehicle Mass to restart on a 12 per cent gradient at sea level. The performance and economy of all models will be reduced when used for towing. **Roof load** is a maximum of 75kg on all models. **Gross Train Mass** includes trailer weight.

4 SPECIFICATIONS

The fuel consumption and CO_2 emission figures shown in the table are derived from the Worldwide Harmonised Light Vehicle Test Procedure (WLTP). These figures may not reflect real life driving results, which will depend upon a number of factors including the accessories fitted, variations in weather, driving styles and vehicle load. The figures shown are for comparability purposes; only compare fuel consumption and CO_2 figures with other vehicles tested to the same technical procedures.

	1.0 Ford EcoBoost 125 PS	1.0 Ford EcoBoost 125 PS	1.0 Ford EcoBoost Hybrid (mHEV) 125 PS	1.0 Ford EcoBoost Hybrid (mHEV) 155 PS	1.5 Ford EcoBlue 120 PS
Available on Estate	See 5 Door	See 5 Door	See 5 Door	See 5 Door	See 5 Door
Emission standard	Euro 6d TEMP	Euro 6d TEMP	Euro 6d TEMP	Euro 6d TEMP	Euro 6d TEMP
Fuel type	Petrol	Petrol	Petrol	Petrol	Diesel
Maximum Power PS (kW)	125 (92)	125 (92)	125 (92)	155 (115)	120 (88)
Torque Nm (with overboost)	170	170	170 (210)	190 (240)	300
CO ₂ Emissions ⁹⁰ (WLTP figures with no options)	See 5 Door	See 5 Door	See 5 Door	See 5 Door	See 5 Door
Transmission	6-speed manual	8-speed automatic	6-speed manual	6-speed manual	6-speed manual
Drive	4x2	4x2	4x2	4x2	4x2
Combined Fuel Consumption® (WLTP figures with no options)	See 5 Door	See 5 Door	See 5 Door	See 5 Door	See 5 Door
Performance					
Max. speed (mph)	123	120 (117##)	123 (120##)	130 (127##)	120 (118##)
0-60 mph (secs)	10.3	11.4 (12.0##)	10.3 (10.6##)	9.4 (9.7##)	10.3 (11.1##)
Weights and loads					
Kerbweight (kg)#	1383	1395	1388	1388	1395
Nose Weight (kg)	90	90	90	90	80
Gross Vehicle Mass (kg)	1925	1970	1940	1940	1955
Gross Train Mass (kg)	2925	3270	2940	2940	3355
Max. Towable Mass (kg) (braked)	1000	1300	1000	1000	1400
Max. Towable Mass (kg) (unbraked)	690	695	690	690	695

Fuel and performance Estate

You can also use Ford's online configurator to build and customise a new Ford vehicle: www.ford.co.uk/configurator. The configurator provides information about your configured vehicle's fuel consumption and CO₂ emissions (these are also WLTP test figures).

1.5 Ford EcoBlue 120 PS	2.0 Ford EcoBlue 150 PS	2.0 Ford EcoBlue 150 PS	2.3 Ford EcoBoost 280 PS	2.3 Ford EcoBoost 280 PS	2.0 Ford EcoBlue 190 PS
See 5 Door	See 5 Door	See 5 Door	See 5 Door	See 5 Door	See 5 Door
Euro 6d TEMP	Euro 6d TEMP	Euro 6d TEMP	Euro 6d TEMP	Euro 6d TEMP	Euro 6d TEMP
Diesel	Diesel	Diesel	Petrol	Petrol	Diesel
120 (88)	150 (110)	150 (110)	280 (206)	280 (206)	190 (140)
300	370	370	420	420	400
See 5 Door	See 5 Door	See 5 Door	See 5 Door	See 5 Door	See 5 Door
8-speed automatic	6-speed manual	8-speed automatic	6-speed manual	7-speed automatic	6-speed manual
4x2	4x2	4x2	4x2	4x2	4x2
See 5 Door	See 5 Door	See 5 Door	See 5 Door	See 5 Door	See 5 Door
119 (116##)	129 (127##)	127 (126##)	155	155	137
10.5 (11.0**)	8.7 (9.3**)	9.5	5.8	6.0	7.7
1454	1533	1559	1543	1569	1585
90	90	90	90	90	90
1995	2080	2105	2065	2080	2105
3395	3880	3705	3665	3680	3905
1400	1800	1600	1600	1600	1800
725	750	750	750	750	750

[®]Ford test figures. ^{®®}The declared Fuel/Energy Consumptions, CO₂-Emissions and Electric range are determined according to the technical requirements and specifications of the European Regulations (EC) 715/2007 and (EU) 2017/1151 as last amended. Light Duty Vehicles type-approved using the World Harmonised Light Vehicle Test Procedure (WLTP) have Fuel/Energy Consumptions and CO₂-Emission information for both New European Drive Cycle (NEDC) and WLTP. WLTP is a new, more realistic test procedure for measuring fuel consumption and CO₂ emissions and fully replaced the NEDC by end of 2020. The applied standard test procedures enable comparison between different vehicle types and different manufacturers. In addition to the fuel efficiency of a car, driving behaviour as well as other non-technical factors play a role in determining a car's fuel/energy consumption, CO₂ emissions and electric range. CO₂ is the main greenhouse gas responsible for global warming. A guide on fuel economy and CO₂ emissions which contain data for all new passenger car models is available at any point of sale free of charge or can be downloaded under http://carfueldata.dft.gov.uk. ##Active Edition/ Active X Edition

*Represents the lightest kerbweight assuming driver at 75kg, full fluid levels and 90% fuel levels, subject to manufacturing tolerances and options, etc., fitted. **Towing limits** quoted represent the maximum towing ability of the vehicle at its Gross Vehicle Mass to restart on a 12 per cent gradient at sea level. The performance and economy of all models will be reduced when used for towing. **Roof load** is a maximum of 75kg on all models. **Gross Train Mass** includes trailer weight.

SPECIFICATIONS Dimensions

~	5-door Core*	Estate Core*	5-door Active Edition	Estate Active Edition	5-door ST-Line Edition	Estate ST-Line Edition	5-door ST	Estate ST
Overall length (mm)	4378	4668	4397	4693	4387	4667	4388	4668
Overall width with/ without mirrors (mm)	1979/ 1825	1979/ 1825	1979/1844	1979/1844				
Overall width with folded- back mirrors (mm)	1848	1848						
Overall height (mm) (with antenna, unladen)	1471	1494	1502	1532	1459	1485	1458	1485
Wheelbase (mm)	2700	2700						
Turning circle – kerb to kerb (m)	10.7	10.7						
Interior dimenisons								
lst seat row headroom (mm) (without panorama roof)	987	987	990					
1st seat row legroom (mm) (maximum with seat in rearmost midheight position)	1109	1109						
1st seat row shoulder room (mm)	1421	1421						
2nd seat row headroom (mm) (without panorama roof)	965	1008						
2nd seat row legroom (mm) (nominal with front seat in 95% SAE position)	918	918						
2nd seat row shoulder room (mm)	1395	1395						

Want to see the full specifications?)
--------------------------------------	---

To view the full features and specifications of this vehicle, download the digital ebrochure or view the interactive brochure at **www.ford.co.uk** or scan the code.

	5-door Core*	Estate Core*	5-door Active Edition	Estate Active Edition	5-door ST-Line Edition	Estate ST-Line Edition	5-door ST	Estate ST
Luggage capacity (litres)‡								
5-seat mode (laden to package tray) (with mini spare)	341	575						
5-seat mode (laden to package tray) (with mini spare & B&O)	273	541						
5-seat mode (laden to roof) (with mini spare)	443	728						
5-seat mode (laden to roof) (with mini spare & B&O)	373	694						
2-seat mode (laden to roof) (with mini spare)	1320	1620						
2-seat mode (laden to roof) (with mini spare & B&O)	1250	1576						
Loadspace								
Load opening height (mm)	613	702						
Max. loading height (mm)	803	895						
Loading width between wheel arches (mm)	1016	1150						
Max. load opening width (mm)	1018	1051						
Load opening width (at floor) (mm)	998	1078						
Loading length (at floor to second row seats) (mm)	844	1047						
Fuel tank capacity (litres)								
Petrol	52	52						
Diesel	47	47						





Length: 4,378 mm



Width (with mirrors): 1,979 mm

Estate




Length: 4,668 mm

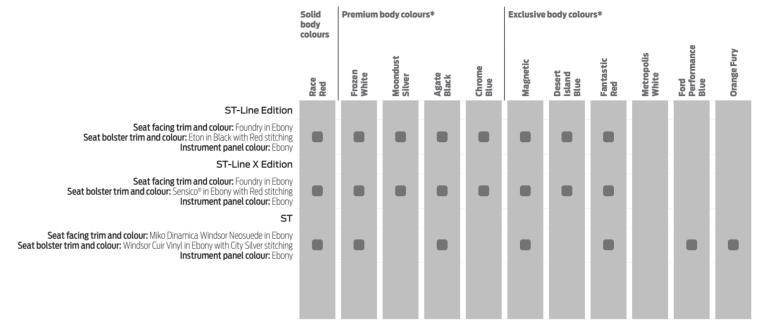


Width (with mirrors): 1,979 mm

Colour and trim



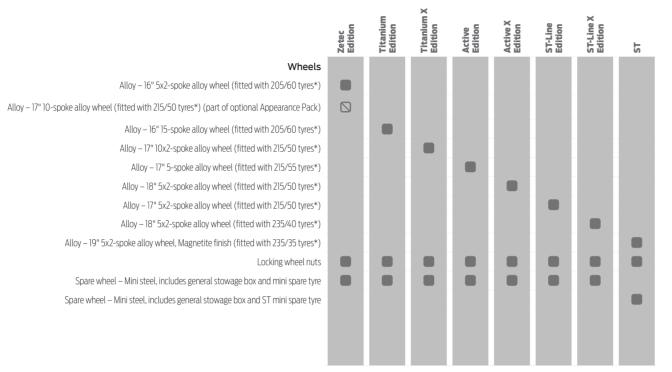
Colour and trim



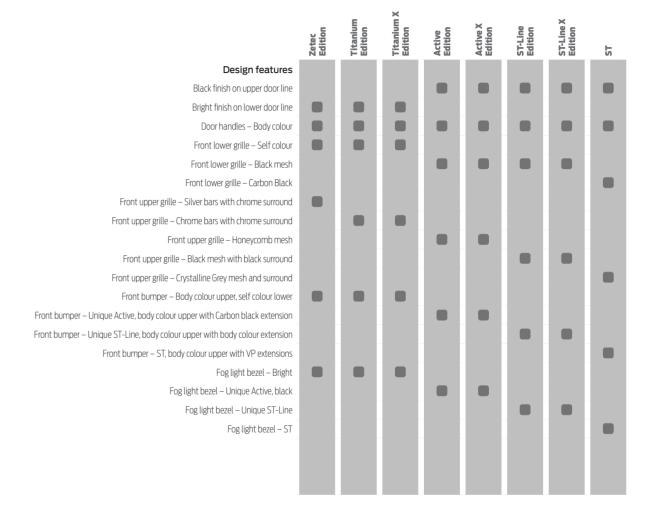


^{*}Premium and Exclusive body colours are options at extra cost. #Premium feel SENSICO® from November 2020.

Styling and Appearance



Styling and Appearance



Standard

Option at extra cost

Part of an option pack at extra cost 🛇

^{*}The wheel you choose will be fitted with the tyre size noted, but no choice of tyre brand is available **Note**: the 18" wheels and tyres available on Ford Focus are designed to deliver more sporting driving characteristics and a firmer ride quality compared to standard 16 and 17" wheels. All 18" wheels require steering rack limiter (plant and Dealer fit)

Styling and Appearance

	Zetec Edition	Titanium Edition	Titanium X Edition	Active Edition	Active X Edition	ST-Line Edition	ST-Line X Edition	ST
Rear bumper – Body colour upper, self colour lower, 2-piece design Rear bumper – Unique Active, body colour with Carbon Black extension								
Rear bumper – Unique ST-Line, body colour with body colour extension Rear bumper – ST, body colour with accent colour extension (standard on ST when 280 PS EcoBoost engine is present) Front and rear skid plates – silver								
Rear spoiler – Body colour with centre high mounted stop light Large rear spoiler – Body colour with centre high mounted stop light(standard on ST Estate)	•							
Performance Plus Rear spoiler – Body colour with centre high mounted stop light (standard on ST 5 door) Active badge ST-Line badge								
ST badge Side skirts – Self colour	•							
Side skirts – Unique Active, Carbon Black with Silver insert Side skirts – Unique sport, body colour Roof rails – Silver finish (Estate bodystyle only)	•							
Roof rails – Black finish (Estate bodystyle & Active/Active X 5 Door without optional Panorama Roof) Headlight bezel – Black Sport pedal set – Unique metallic finish (part of optional ST-Line Design Pack)	•							
Scuff plates - Front, ST-Line (part of optional ST-Line Design Pack) Scuff plates - Front, polished stainless steel with etched 'ST' logo Rear privacy glass (part of optional Appearance Pack on Zetec Edition)								
Hands-free power tailgate (Estate only) Option packs								
Appearance Pack – Rear privacy glass, 17" 7-spoke alloy wheels in "Shadow Black" machined finish ST-Line Design Pack – Metallic finish sport pedals, front polished stainless steel scruff plates, & red brake calipers (ST-Line Edition only)								

Driving Experience

	Zetec Edition	Titanium Edition	Titanium) Edition	Active Edition	Active X Edition	ST-Line Edition	ST-Line X Edition	
	Ze	F B	产品	P P	Ed A	ᅜᇳ	SE	ST
Driver Assistance								
Front & rear parking sensors								
Active Park Assist (manual transmission only) – including perpendicular and parallel park assist and park-out assist (part of optional Convenience Pack)								
Active Park Assist 2 (automatic transmission only) – including perpendicular and parallel park assist and park-out assist (part of optional Convenience Pack)								
Intelligent Speed Limiter								
Cruise control with speed limiter								
Adaptive Cruise Control (manual transmission only) (part of optional Driver Assistance Pack)								
Adaptive Cruise Control with Lane Centring Assist & Stop & Go (automatic transmission only) (part of optional Driver Assistance Pack)								
Traffic Sign Recognition (part of optional Driver Assistance Pack)								
Rear view camera – shown in the main display unit screen (part of optional Convenience Pack)								
Electric power-assisted steering (EPAS)								
Driver Alert System ¹⁾ , Traffic Sign Recognition ¹⁾ and Auto High Beam ¹⁾ (part of optional Driver Assistance Pack)								
Lane-Keeping Aid ⁽⁾ with Lane-Keeping Alert								
Blind Spot Information System ¹⁾ (includes Cross Traffic Alert with Active Braking)								

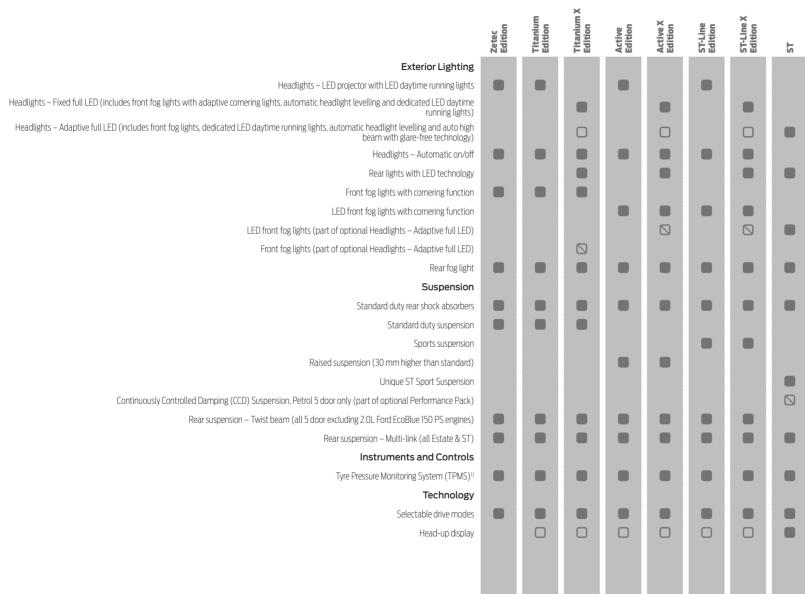
Standard

Option at extra cost

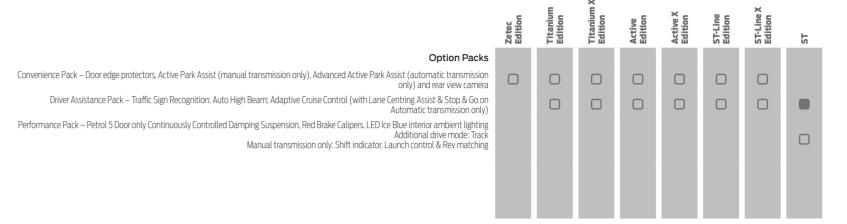
Part of an option pack at extra cost 🛇

¹⁾Safety feature.

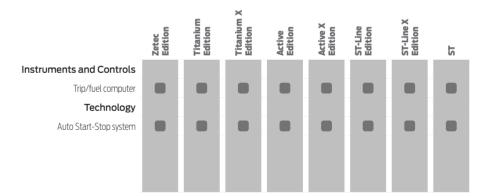
Driving Experience



Driving Experience



Performance and Efficiency



Standard

Option at extra cost

Part of an option pack at extra cost 🛇

¹⁾Safety feature.

Comfort and Convenience

	Zetec Edition	Titanium Edition	Titanium X Edition	Active Edition	Active X Edition	ST-Line Edition	ST-Line X Edition	ST
Seating								
Front seats – Sports style, V-shape with high bolster								
Front Seats – Recaro								
Driver's and passenger's seat back map pocket								
Front seats – Driver's manual rotary recliner seat								
Front seats – Passenger's manual rotary recliner seat								
Front seat – Driver's manual lumbar support adjustment								
Front seat – Driver's electrically-operated lumbar support adjustment								
Front seat – Driver's manual height and fore/aft adjustment								
Front seat – Driver's power height and fore/aft adjustment, includes power recliner								
Front seat – Passenger's manual fore/aft adjustment								
Front seat (non-Mild Hybrid only) – Passenger's manual height and lumbar support adjustment								
Front seat – Passenger's power height and fore/aft adjustment, includes passenger's power lumbar support adjustment								
Comfort seats – Driver's and passenger's manual height and fore/aft adjustment, includes manual recliner, headrest and cushion length adjustment, with power lumbar seat support (Mild Hybrid does not include passenger height adjustment or lumbar seat support)								
Front seats – Driver's and passenger's heated seats								
Rear seat fixed cushion								
Rear seat – 60:40 split folding seats								
Rear seat – 60:40 split folding seats with ski hatch								
Rear centre armrest with cupholders								

Standard	
Ontion at extra cost	

Comfort and Convenience

	Zetec Edition	Titanium Edition	Titanium X Edition	Active Edition	Active X Edition	ST-Line Edition	ST-Line X Edition	FS
Interior Convenience								
Centre console – Premium, with sliding armrest, cupholder with sliding cover, 12 V front powerpoint (on manual transmission only)								
Centre console – Premium, with short sliding armrest, open cupholder, 12 V front powerpoint (on e-shifter automatic transmission only)								
Overhead console – Medium length, with front and rear LED courtesy lights								
Mini overhead console – Sunglasses bin, with front and rear LED courtesy lights (part of optional Panorama Roof)								
Audio and Communication systems								
Ford SYNC 3 DAB Radio with Navigation, 8" TFT touchscreen, 4.2" TFT colour cluster, 6 speakers, Bluetooth®, remote audio controls, voice control, App Link Android Auto/Apple CarPlay, 2 USB ports								
Ford SYNC 3 DAB Radio with Navigation, 8" TFT touchscreen, 12.3" digital cluster, 6 speakers, Bluetooth [®] , remote audio controls, voice control, App Link Android Auto/Apple CarPlay, 2 USB ports								
Ford SYNC 3 DAB Radio with B&O Premium Audio System with 360° sound and Digital Sound Processor, Navigation, 8" TFT touchscreen, 4.2" TFT colour cluster, 10 speakers, Bluetooth®, remote audio controls, voice control, App Link Android Auto/Apple CarPlay and 2 USB ports								
Ford SYNC 3 DAB Radio with 8&O Premium Audio System with 360° sound and Digital Sound Processor, Navigation, 8" TFT touchscreen, 12.3" digital cluster, 10 speakers, Bluetooth®, remote audio controls, voice control, App Link Android Auto/Apple CarPlay and 2 USB ports								
CD Player, single slot, mounted in Glovebox								
FordPass Connect with eCall*								
Climate Control								
Air conditioning – Manual control								
Air conditioning – Dual-zone Electronic Automatic Temperature Control (DEATC)								
Interior Lighting								
$Courtesy \ light-Ambient \ LED \ courtesy \ lice \ Blue \ lighting \ in \ mediab in \ area, cupholder \ illumination, front \ and \ rear \ map-reading \ lights$								
Courtesy light – Ambient LED courtesy Ice Blue lighting in footwell area, inner door levers, door map pockets, cupholder illumination, front and rear map-reading lights (Part of optional Performance Pack on ST Petrol 5 Door)								

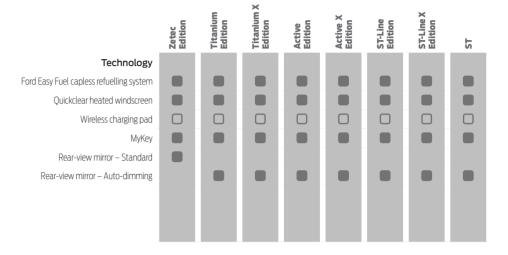
Part of an option pack at extra cost

^{*}Ford eCall is an innovative SYNC feature that uses a Bluetooth®-paired and connected mobile phone to help vehicle occupants initiate a direct call to the local Communications Centre, following a vehicle crash event involving an airbag deployment or fuel pump shut off. The feature operates in more than 40 European countries and regions.

Comfort and Convenience

	Zetec Edition	Titanium Edition	Titanium X Edition	Active	Active X Edition	ST-Line Edition	ST-Line X Edition	
	Zet	트	E	Aci	Aci	ST	ST	ST
Instruments and Controls								
Door mirrors – Body colour housing, heated, electrically-operated, integrated side indicator								
Door mirrors – Power Folding (part of optional Blind Spot Information System)								
Door mirrors – Approach Lights								
Openable panorama roof – 2-piece design								
Tailgate wash/wipe								
Wipers – Standard with 6-speed interval settings								
Wipers – Rain sensing, includes auto-dimming rear-view mirror, automatic on/off headlights with follow me home lighting								
Handbrake – Electric, with autohold feature								
Gearshift knob – Leather-trimmed (on manual transmission only)								
Gearshift knob – ST-Line, aluminium (on manual transmission only)								
Gearshift knob – E-shifter, rotary bezel (on automatic transmission only)								
Steering wheel – 3-spoke, premium touch hand stitched Sensico®								
Steering wheel – 3-spoke, premium touch hand stitched Sensico®, flat base with red stitching								
Steering wheel – Leather wrapped ST style, flat base with City Silver stitching								
Steering wheel – Heated (optional pack includes Driver and Passenger heated seats)								
Steering wheel – Heated (Driver and Passenger heated seats standard on Titanium Edition)								
Steering column – Rake and reach adjustable								
Ford KeyFree System with Keyless Entry & Keyless Start w. Sleep Mode Key Fob								
Windows – Electrically-operated front and rear with one-touch lowering/closing on driver's side and global closing								

Comfort and Convenience




Standard 🔲

Option at extra cost

Part of an option pack at extra cost 🛇

Safety and Security



Utility

	Zetec Edition	Titanium Edition	Titanium X Edition	Active Edition	Active X Edition	ST-Line Edition	ST-Line X Edition	ST
Carpet and Trim								
Floor mats – Front, velours								
Floor mats – Front and rear, with Nordic Blue stitching								
Floor mats – Front and rear, double stitching								
ST Floor mats – Front and rear, with Metal Grey stitching								
Electrical								
Luggage compartment powerpoint (Estate only)								
Exterior Functional								
Trailer coupling – detachable (includes 13-pin electrical kit, permanent power supply, Trailer Sway Control, Hill Start Assist)								
Trailer coupling pre-equipment kit								
Door edge protectors – Front and rear (part of optional Convenience Pack)								
Loadspace Compartment								
Easy-stow tonneau cover (Estate only)								
Load compartment area cover (5 door only)								
Load compartment tie down loops (Estate only)								
Load floor carpet								

	_	
Standard		

1)Safety feature.

Option at extra cost \square

Part of an option pack at extra cost

^{*}Note: A child seat should never be placed in the front passenger seat when the Ford vehicle is equipped with an operational front passenger's airbag. The safest place for children is properly restrained on the rear

Insurance Group

	Zetec Edition	Titanium Edition	Titanium X Edition	Active X Edition	Active Edition	ST-Line Edition	ST-Line X Edition	
1	Zei	FB	Ę B	Aci	Aci	SŢ	SŢ	ST
5-door								
1.0 Ford EcoBoost (125 PS), 6-speed manual	13E							
1.0 Ford EcoBoost (125 PS), 8-speed automatic	11E	11E	12E	12E	10E	11E	13E	
1.0 Ford EcoBoost Hybrid (mHEV) (125 PS), 6-speed manual	13E	13E	14E	13E	12E	13E	14E	
1.0 Ford EcoBoost Hybrid (mHEV) (155 PS), 6 speed manual		15E	16E	16E	14E	15E	17E	
2.3 Ford EcoBoost (280 PS), 6-speed manual								34E
2.3 Ford EcoBoost (280 PS), 7-speed automatic								34E
1.5 Ford EcoBlue (120 PS), 6-speed manual	13E	14E	15E	15E	13E	14E	15E	
1.5 Ford EcoBlue (120 PS), 8-speed automatic	13E	13E	14E	14E	13E	13E	14E	
2.0 Ford EcoBlue (150 PS), 6-speed manual		17E	19E	19E		18E	19E	
2.0 Ford EcoBlue (150 PS), 8-speed automatic		17E	19E	19E		18E	19E	
2.0 Ford EcoBlue (190 PS), 6-speed manual								23E
Estate								
1.0 Ford EcoBoost (125 PS), 6-speed manual	12E							
1.0 Ford EcoBoost (125 PS), 8-speed automatic	10E	11E	12E	11E	10E	11E	12E	
1.0 Ford EcoBoost Hybrid (mHEV) (125 PS), 6-speed manual	13E	13E	14E	13E	11E	13E	14E	
1.0 Ford EcoBoost Hybrid (mHEV) (155 PS), 6-speed manual		11E	16E	16E	14E	15E	16E	
2.3 Ford EcoBoost (280 PS), 6-speed manual								34E
1.5 Ford EcoBlue (120 PS), 6-speed manual	13E	13E	14E	14E	13E	13E	14E	
1.5 Ford EcoBlue (120 PS), 8-speed automatic	13E	13E	14E	14E	13E	13E	15E	
2.0 Ford EcoBlue (150 PS), 6-speed manual		17E	19E	19E		17E	19E	
2.0 Ford EcoBlue (150 PS), 8-speed automatic		18E	19E	19E		18E	19E	
2.0 Ford EcoBlue (190 PS), 6-speed manual								23E

Warranty

ฉ	_
.0	0
=	3
=	Š
_	-

Warranty
3-year/60,000 miles* Base Warranty (first year unlimited mileage)

1-year/unlimited miles* Ford Assistance Roadside Cover (Europe)

Ford Protect Premium Plans, including scheduled servicing and extended Ford Assistance

3-year/60,000miles* Paint Warranty (first year unlimited mileage)

12-year/unlimited miles* Perforation Warranty

Ford Protect Classic Extended Warranty (can only be purchased at point of registration)

Standard 🔲

Option at extra cost

Part of an option pack at extra cost 🛇

*From the date of first registration. Subject to terms and conditions.